# BKONTAKT SIMON SWITCHES AND SOCKETS

SIMON CLASSIC



K plinois

Simon 54

#### **100 SWITCHES AND BUTTONS**

- 102 SOCKETS
- 105 TV AND LOUDSPEAKER SOCKETS
- 106 IT / TELEPHONE SOCKETS
- 107 INSERTS FOR TELEPHONE SOCKETS
- 107 INSERTS FOR IT SOCKETS
- **109 OTHER PRODUCTS**
- **109 ELECTRONIC PRODUCTS**
- 112 FRAMES
- 113 IP44 FRAME SEALS
- **114 SURFACE MOUNTED BOXES**
- 115 ACCESSORIES
- 116 COMPLETE IP20 SWITCHES AND BUTTONS
- 118 COMPLETE IP20 SOCKETS
- 119 COMPLETE IP44 SOCKETS
- 120 COMPLETE TV SOCKETS
- 121 COMPLETE LOUDSPEAKER SOCKETS
- 121 COMPLETE IT / TELEPHONE SOCKETS
- 124 COMPLETE ELECTRONIC PRODUCTS

# **EKONTAKT SIMON**


CLASSICAL, EASLY RECOGNIZABLE, NUMBER OF MODULES AVAILABLE, EASY INSTALLATION OF ALL COMPONENTS AND WIDE RANGE OF COLORS ENCOURAGE INVESTORS AND DESIGNERS TO CHOOS THAT SERIES. CLASSIC PRODUSTS CAN BE MOUNTED NOT ONLY HORIZONTALLY BUT ALSO VERTICALLY BY USING A SPECIALLY DESIGNED FRAMES. SWITCHES, SOCKETS AND DIMMERS LOOK LIKE FROM AGE OF STEAM INSIDE A RESTAURANT SITAUTED ON THE TOP FLOOR OF OLD WATER TOWER IN PSZCZYNA.

1

ana and and and and

1

1000





Simon 54











CLASSIC DESIGN OF THIS SERIES HAS BEEN ADMIRED FOR YEARS. CHOICE OF COLORS ALLOWS FAR BETTER INTEGRATION WITH THE SURROUNDINGS.








**Safe sockets** Protected against inserting objects other than the plug.







**Modular double socket** for multiple frames allow to create a set with 10 sockets in one 5-gang frame.



**Bridge base stripes** help to keep the vertical and horizontal direction of multiple sets.






Metal mounting claws

presses the frame to the bridge hiding inperfections in installation box and provide fast and reliable assembly.



**Single socket** with screwless terminals.



**Double socket** fitted with shutters to minimize a risk of being electrocuted even with socket cover removed. Simon Basic

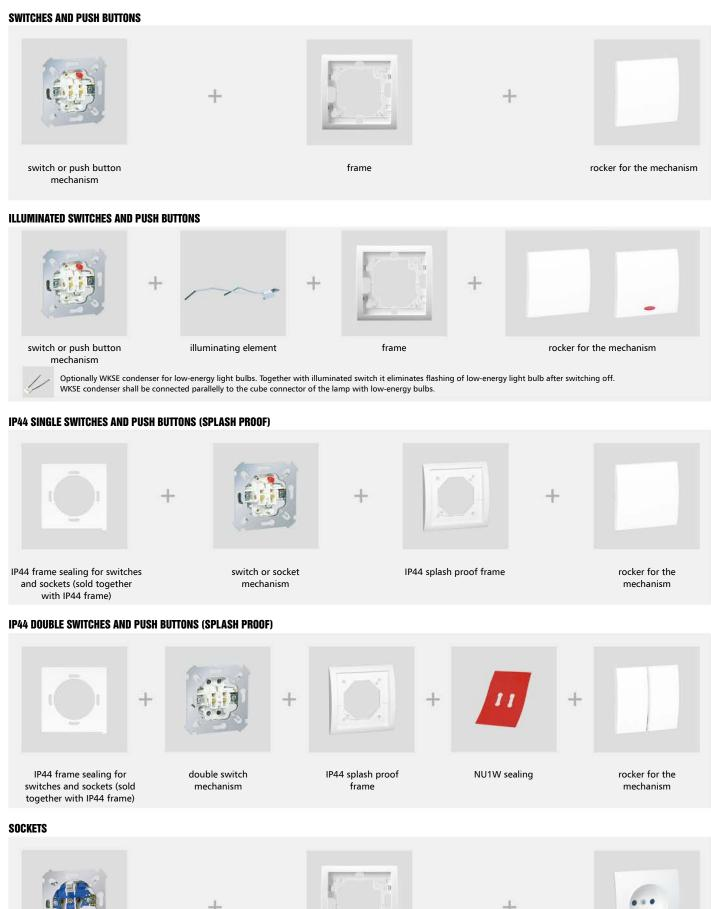
Simon Classic

Simon 15

Simon 27 Play

Simon Akord

# **PRODUCTS COMPLETION SCHEME**



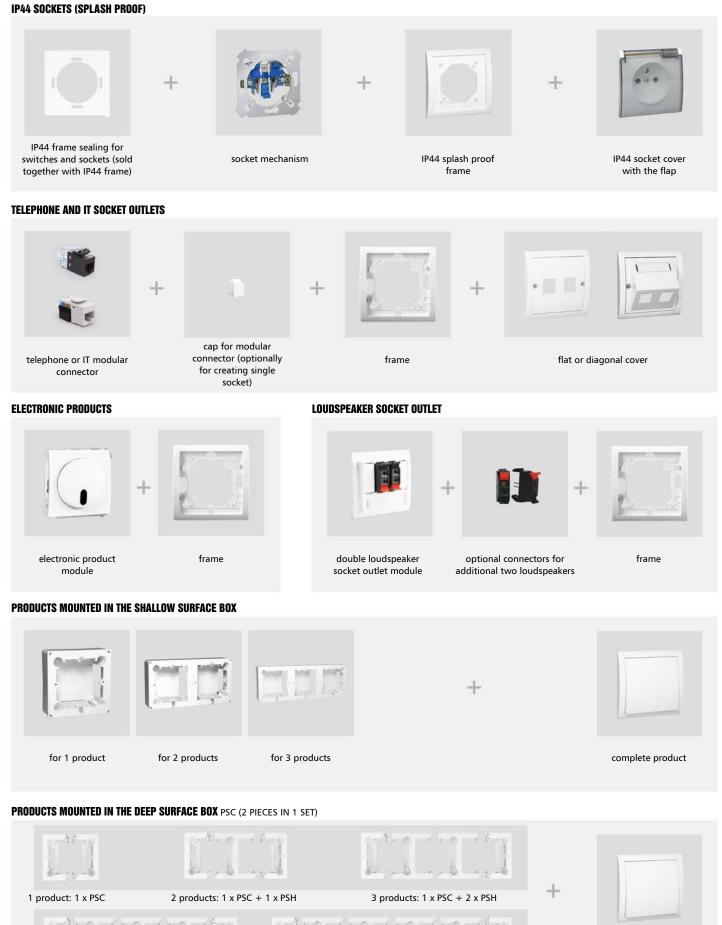
socket mechanism

frame

+



socket cover for the mechanism



complete product


4 products: 1 x PSC + 3 x PSH

5 products: 1 x PSC + 4 x PSH



Simon Basic

Simon Aquarius



How to order: SYMBOL/.. in place of the dotted line, please insert the number of the selected colour

Packaging unit (pcs)

#### **SWITCHES AND PUSH BUTTONS**

W1M W1ZLM	Single pole switch 10 AX, 250 V~, screwless terminals, as an option: illumination system UP1 Single pole switch, illuminated, 10 AX, 250 V~, screwless terminals	10 10	pcs/outer
W1AM	Single pole switch 16 AX, 250 V~, screw terminals, as an option: illumination system UP1	10	MKW1/ 10 11 12 23 24 25 26 27 28 20 MKW1L/ 10 11 12 23 24 25 26 27 28 20
W5M	Two-circuit switch 10 AX, 250 V~, screwless terminals, as an option: illumination system UP1 **	10	MKW1/ 10 11 12 23 24 25 26 27 28 pcs/outer MKW1L/ 10 11 12 23 24 25 26 27 28 20
W5AM	Two-circuit switch 16 AX, 250 V~, screw terminals, as an option: illumination system UP1 **	10	MKW5/ 10 11 12 23 24 25 26 27 28 20
W6M W6AM	Two-way switch 10 AX, 250 V~, screwless terminals, as an option: illumination system UP1 Two-way switch 16 AX, 250 V~, screw terminals, as an option: illumination system UP1	10 10	MKW6/ 10 11 12 23 24 25 26 27 28 pcs/outer 20
W6/2M	Double two-way switch 10 AX, 250 V~, screw terminals, as an option: illumination system UP1 **	10	MKW6L/ 10 11 12 23 24 25 26 27 28 20
			MKW5/ 10 11 12 23 24 25 26 27 28 pcs/outer 20

\* IP44 splash proofness after applying MR1B or MR2B frames (page 113). \*\* IP44 splash proofness after applying additional rocker sealing NU1W (see Accessories, page 115).

100 **WKONTAKT SIMON** 

Ecru White Beige	e metallized m		metallized meta	inum Graphite Illized matt		Simon Classi	ic
How to order: SYMBOL/ in please insert the number of	place of the dott the selected colo	ed line, ur		Packaging	unit (pcs)		
	++ simon	To be used for ex staircase landing two-way switch a and botton of the	ample on . Works with at the top				
	W7M	Intermediate switch as an option: illumi		, screwless terminals, P1	MKW7/	# 10 11 12 23 24 25 26 27 28 10 11 12 23 24 25 26 27 28	# pcs/outer 20 20
	PSDM PSDAM	Single push putton as an option: illumi Single push putton as an option: illumi	nation system U 10 AX, 250 V~,	screw terminals,	10 10 MKS1/	10 11 12 23 24 25 26 27 28	¢ pcs/outer 20
					MKD1/	10 11 12 23 24 25 26 27 28	20
					MKS1L/ MKD1L/	10 11 <mark>12 23 24</mark> 25 26 27 28 10 11 <mark>12 23 24</mark> 25 26 27 28	pcs/outer 20 20
	P2M	Double push buttor as an option: illumi		~, screwless terminals, P1 **	10		
					MKW5/	10 11 <mark>12 23 24</mark> 25 26 27 28	pcs/outer 20
	Z1M WZ1M	Roller blind push bu terminals Roller blind switch			10 10	*	•
					MKZ1/	10 11 <mark>12</mark> 23 <mark>24</mark> 25 26 27 28	pcs/outer 20

Technical information

Simon Aquarius

Simon 54

Simon Basic

Simon Classic

Simon 15

Simon 27 Play

Simon Akord

\* IP44 splash proofness after applying MR1B or MR2B frames (page 113). \*\* IP44 splash proofness after applying additional rocker sealing NU1W (see Accessories, page 115).

	Blue metallized r	Copper netallizedGraphite metallizedAluminum metallizedPlatinum 	Graphite matt 28	
How to order: SYMBOL/	in place of the dot	ed line,	Packaging unit (pcs)	
	W2M W2AM	Double pole switch 10 AX, 250 V~, screv as an option: illumination system UP1 Double pole switch 16 AX, 250 V~, screv as an option: illumination system UP1	v terminals, 10 MKW2	0     0       10 11 12 23 24 25 26 27 28     pcs/outer 20       10.11 12 23 24 25 26 27 28     20
	MWH1.02/ MWH2.02/	Single hotel card switch I <sub>max</sub> 10 (2) A Double hotel card switch I <sub>max</sub> 2 x 10 (2) A	10 10	10 11 <mark>12 23 24</mark> 25 26 27 28 10 11 <mark>12 23 24</mark> 25 26 27 28
	MW1K.01/ MP1K.01/ MWZK.01/ MPZK.01/	Single pole switch with key, 2 positions, Possibility to remove the key in both posi Single push button with key, 2 positions, Possibility to remove the key only in posit Roller blind control switch with key, 3 po Possibility to remove the key in all positic Momentary roller blind control switch wi 3 positions "I-0-II". Possibility to remove t only in position 0	tions 20 "0-I". 20 ion 0 sitions "I-0-II". 20 ns 20	10 11 12 23 24 25 26 27 28 10 11 12 23 24 25 26 27 28 10 11 12 23 24 25 26 27 28 10 11 12 23 24 25 26 27 28

#### SOCKETS

GZ1M	Single socket outlet with earthing, 16 A, 250 V $\sim$ , screw terminals	10	•••
			MGZ1P/ 10 11 12 23 24 25 26 27 28 20

\* IP44 splash proofness after applying MR1B or MR2B frames (page 113). \*\* IP44 splash proofness after applying additional rocker sealing NU1W (see Accessories, page 115).

#### 102 LIKONTAKT SIMON

Ecru 10	White	Beige	Blue metallized	Copper metallized	Graphite metallized	Aluminum metallized	Platinum metallized	Graphite matt		Simon Classic
How to ord	11 er: SYMBOL/	12 in pla	23 ace of the do	otted line,	25	26	27	28 Packaging	g unit (pcs)	
	t the numbe		z1M	Single screw * IP44 1. spla 2. MR	terminals splash-pro ash-proof fr 1/, MR2/,	let with earth of protecton rames with se MR3/, MR4, NU2, NU3, N	class with f eal MR1B/, /, MR5/ +	rames: MR2B/ or	10	MGZ1BP/ 10 11 12 23 24 25 26 27 28 pcs/outer 20
		G	Z1M	screw * IP44 1. spl 2. MR	terminals splash-pro ash-proof fr 1/, MR2/,	let with earth of protecton ames with se MR3/, MR4, NU2, NU3, N	class with f eal MR1B/, ′, MR5/ +	rames: MR2B/ or	10	MGZ1BP/A 10 11 12 23 24 25 26 27 28 pcs/outer 20
		G	IM		socket out terminals	let without e	arthing, 16	A, 250 V~,	10	MG1P/ 10 11 12 23 24 25 26 27 28 pcs/outer 20
			simon	Win wit cor	hout the to	itlet onnected eas ols with push traditionally	sily n-in			
		G	Z1CM		socket out less termina	let with earth	ning, 16 A, 2	250 V~,	10	MGZ1P/ 10 11 12 23 24 25 26 27 28 pcs/outer 20
		G	1CM	Single	socket out less termina	let without e als	arthing, 16	A, 250 V~,	10	MG1P/ 10 11 12 23 24 25 26 27 28 pcs/outer 20

Simon 54

\* IP44 splash proofness after applying MR1B or MR2B frames (page 113). \*\* IP44 splash proofness after applying additional rocker sealing NU1W (see Accessories, page 115).

**WKONTAKT SIMON** 103

Ecru	White	Beige	Blue metallized	Copper metallized	Graphite metallized	Aluminum metallized	Platinum metallized	Graphite matt	Red	
10	11	12	23	24	25	26	27	28	22	
How to or please ins	rder: SYMBOL ert the numb	/ in p er of t	lace of the do he selected co	otted line, blour				Packaging	unit (pcs)	
			GZM2M		le socket ou ∕∼, screw te		thing, modul	e, Σ16 A,	10	MGZ2MP/ 10 11 12 23 24 25 26 27 23 MGZ2M2P/ 10 11 12 23 24 25 26 27 28 20 with shutters
			GM2M		le socket ou ∕∼, screw te		earthing, mc	dule, Σ16 A,	10	MG2MP/ 10 11 12 23 24 25 26 27 23 MG2MZP/ 10 11 12 23 24 25 26 27 23 with shutters
	DATA		MGD1.01/	prote			ning, with soo (module), 16		10	10 11 12 🗾 23 24 25 26 27 28
	• 0 •		MGZD.01/			et with earth 50 V~, scre		itters, red cove	er 10	
			MGE.02	Equip	ootentiat soc	ket (module	), screw term	inals	10	10 11 <mark>12 23 24</mark> 25 26 27 28
			MGSz1.01/ MGSz1e.01/	250 \ Socke	/~, screw te et outlet wit	rminals (mo	dule) rthing, witho	hutters, 16 A, ut shutters,	10 10	10 11 <mark>12 23 24</mark> 25 26 27 28 10 11 <mark>12 23 24</mark> 25 26 27 28

\* IP44 splash proofness after applying MR1B or MR2B frames (page 113). \*\* IP44 splash proofness after applying additional rocker sealing NU1W (see Accessories, page 115).

#### 104 **WKONTAKT SIMON**



😂 Aerial socket

Single aerial socket allow to connect one television to the network.

How to order: SYMBOL/ .. in place of the dotted line, please insert the number of the selected colour

simon

**AERIAL AND LOUDSPEAKER SOCKETS** 

Packaging unit (pcs)

# Simon 54

Simon Basic

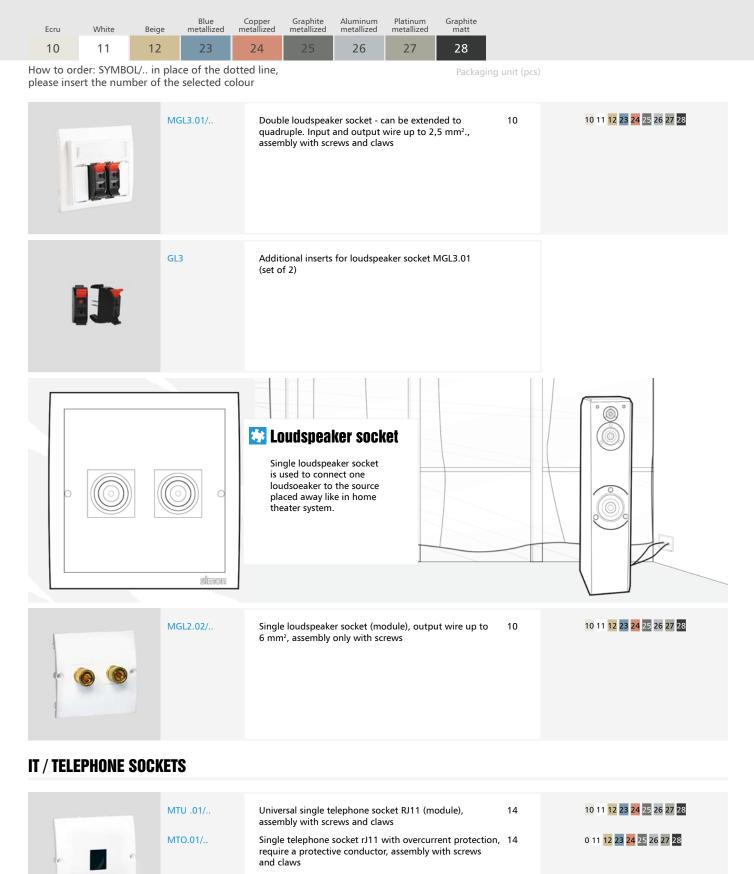
Simon 27 Play

Technical information

0	MAK3.01/	Single final aerial socket (module) Replacing MAK1.01/ Single pass-through aerial socket (module)	10		10 11 12 23 24 25 26 27 28 10 11 12 23 24 25 26 27 28 10 11 12 23 24 25 26 27 28
	AK2M APxxM	Final R-TV aerial socket, separated (TV 1.5 dB; r 2.5 dB) Pass-through R-TV aerial socket: attenuation xx =10, 14, 16, 18, 20, 23 dB	10 10	MAP/	10 11 12 23 24 25 26 27 28 pcs/outer 20
	ZAR-SAT 1.3/1 ZAR-SAT 10/P	Final RTV-SAT socket attenuation: R,TV, SAT - 1,5 dB) Can be used as a final socket for pass-through R-TV-SAT sockets Pass-through R-TV-SAT socket, attenuation: SAT-8 dB, TV-10 dB, R-12 dB	10 10	MASP/	10 11 12 23 24 25 26 27 28 pcs/outer 20
	ZAR+SAT3.1-P2	Double final SAT-SAT aerial socket, attenuation: SAT1-0,5 dB, SAT2-1,5 dB, RTV-0,5 dB, input frequency SAT 5-2400 MHz, R-TV 5-862 MHz	10	MAS2P/	10 11 12 23 24 25 26 27 23 pcs/outer 20
	ADM	R-TV-DATA socket, attenuation: DATA-3 dB, TV-10 dB, R-14 dB, input frequency 5-862 MHz	10	MADP/	10 11 12 23 24 25 26 27 23 pcs/outer 20

\* IP44 splash proofness after applying MR1B or MR2B frames (page 113). \*\* IP44 splash proofness after applying additional rocker sealing NU1W (see Accessories, page 115).

#### **EXECUTAKE SIMON** 105



MGK1P/	Double flat cover for IT/Telephone socket, Keystone Assembly with screws only Dedicated RJ45 inserts below	20	10 11 <mark>12 23 24</mark> 25 26 27 28

Ecru	White	Beige	Blue metallized	Copper metallized	Graphite metallized	Aluminum metallized	Platinum metallized	Graphite matt		Simon Classic
10	11	12	23	24	25	26	27	28		
	order: SYMB0 sert the num							Packag	ing unit (pcs)	
		M	GKS1P/	with of Assen	descriptive f nbly with sc	over for IT/Tel ïeld, Keyston rews only 5 inserts belo	e	et	20	10 11 <mark>12 23 24</mark> 25 26 27 28
		BV	VB/	Blind	for RJ45/RJ1	12 IT/telepho	ne socket			10 11 <mark>12 23 24</mark> 25 26 27 28

#### **TELEPHONE SOCKET INSERTS**

RJ11	RJ11 telephone socket insert	100
RJ12	RJ telephone socket insert, Leviton	100

#### **IT SOCKET INSERTS**

## 5e category (unshielded)

CJ545U	RJ45 computer socket insert cat. 5e UTP, Simon Connect
ARJ455e	RJ45 computer socket insert cat. 5e UTP, AMP
KRJ455e	RJ45 computer socket insert cat. 5e UTP, Krone type HK II IN BMPT cover - set claws in vertical position
LRJ455e	RJ45 computer socket insert cat. 5e UTP, Leviton
MRJ455e	RJ45 computer socket insert, cat. 5e UTP, Molex

Ecru	White	Beige	Blue metallized	Copper metallized	Graphite metallized	Aluminum metallized	Platinum metallized	Graphite matt
10	11	12	23	24	25	26	27	28

How to order: SYMBOL/.. in place of the dotted line, please insert the number of the selected colour

Packaging unit (pcs)

#### Category 5e - fTP/STP (shielded)

CJ545FM	RJ45 computer socket insert cat. 5e FTP, Simon Connect In BMPT cover - set claws in vertical position
KRJ455ekr	RJ45 computer socket insert, cat. 5e STP, Krone type HK In BMPT cover - set claws in vertical position
LRJ455ekr	RJ45 computer socket insert, cat. 5e STP, Leviton

#### Category 6 - UTP (unshielded)

	CJ645U	RJ45 computer socket insert, cat. 6 UTP, Simon Connect
	ARJ456	RJ45 computer socket insert, cat. 6 UTP, AMP
	KRJ456	RJ45 computer socket insert cat. 6 UTP, Krone, type KM8 II IN BMPT cover - set claws in vertical position
	LRJ456	RJ45 computer socket insert cat. 6 UTP, Leviton
1	MRJ456	RJ45 computer socket insert, cat.6 UTP, Molex

#### Category 6 - FTP/STP (shielded)

CJ645FM	RJ45 computer socket insert cat. 6 FTP, Simon Connect In BMPT cover - set claws in vertical position
KRJ456ekr	RJ45 computer socket insert cat. 6 STP, Krone, type KM8 In BMPT cover - set claws in vertical position
LRJ456ekr	RJ45 computer socket insert, cat. 6 STP, Leviton

Ecru	White	Beige	Blue metallized	Copper metallized	Graphite metallized	Aluminum metallized	Platinum metallized	Graphite matt		Simon Classic
10	11	12	23	24	25	26	27	28		
How to ore	der: SYMB	OL/ in pla	ce of the de	otted line,				Packag	ina unit (pcs)	

please insert the number of the selected colour

#### Category 6a - UTP (unshielded)

#### Category 6a - FTP/STP (shielded)


FRJ456Aekr	RJ45 computer socket insert, cat. 6a STP, FMT
LRJ456Aekr	RJ45 computer socket insert, cat. 6a STP, Leviton

#### **OTHER PRODUCTS**

MPK1.02/	Cable terminal (module) Assembly with screws only	10	10 11 <mark>12 23 <mark>24</mark> 25 26 27 28</mark>

#### **ELECTRONIC PRODUCTS**

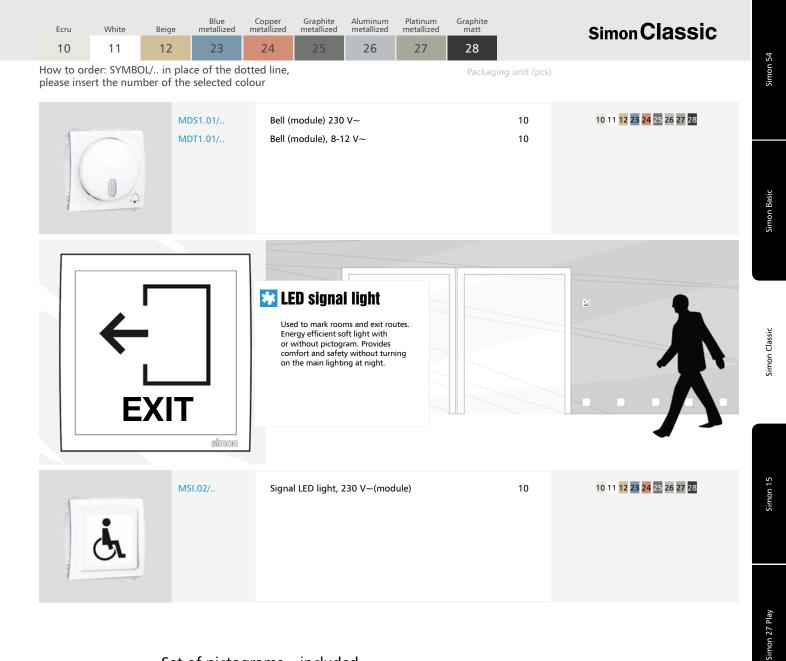
MS9T.01/	Rotary-push dimmer (module), 20-500 W, 230V~	10	10 11 <mark>12 23 24</mark> 25 26 27 28
M513T.01/	Remote control dimmer (module), 20-500 W, 230V~	10	10 11 <mark>12 23 24</mark> 25 26 27 28



How to order: SYMBOL/.. in place of the dotted line, please insert the number of the selected colour

Packaging unit (pcs)

simen	Corpeople frequently staying outside their homes. Normally used for switching light manually or remotely. Activated presence simulator plays a switching sequence from last few days.	
MSO10.01/	Remote control dimmer with motion sensor (module), 60-500W, 230V~ M D D M M   M D D M M	10 10 11 12 23 24 25 26 27 28
MWC10P.01/	Time switch with rely. Switching off delay from 30 seconds to 99 minutes. regulated gradually every 1 minute (module) 8 (2) A, 230 V~ 3-wire installation required maks. 2000 W maks. 450 VA	10 11 <mark>12 23 24</mark> 25 26 27 28
MWC10T.01/	Time switch. Switching off delay from 15 seconds to 10 minutes. regulated smoothly (module), 20-500 W Image: Switching off delay from 15 seconds     Image: Switching of the swi	10 10 11 12 23 24 25 26 27 28
MCR10P.01/	Motion sensor switch with rely (module) 8 (2) A, 230 V~ 3-wire installation required Multiple Constant of the sense of t	8 10 11 12 23 24 25 26 27 28
MCR10T.01/	Motion sensor switch with rely (module) 20-500 W, 230 V~ ☞ ☆ ☆ ♪ ♪ ♪ ♪ ☆ ☆	10 10 11 12 23 24 25 26 27 28



#### Set of pictograms - included



MSS/1.01/	Signal LED light - white, 230 V~ (module)	10	10 11 <mark>12 23 24</mark> 25 26 27 28

Simon Akord

Ecru 10	White 11	Beige	Sunny 13	Pistachio	Azure	Walnut 18	Blue metallized 23	Copper metallized	Graphite metallized 25	Aluminum metallized 26	Platinum metallized 27	Graphite matt 28	
How to order: SYMBOL/ in place of the dotted line, Packaging unit (pcs) please insert the number of the selected colour													
		MS	5\$/2.01/	Signa	Signal LED light - red, 230 V~ (module) 10					10 11 <mark>12 23 24</mark> 25 26 27 28			
		MS	55/3.01/	Signa	l LED light -	green, 230 \	/~ (module)		10	1	0 11 <mark>12 23 24</mark>	25 26 27 28	

#### FRAMES

	MR1/	Single frame	40	10 11 12 13 15 17 18 23 24 25 26 27 28
	MR2/	Double frame	25	10 11 12 13 15 17 18 23 24 25 26 27 28
	MR3/	Triple frame	20	10 11 12 13 15 17 18 23 24 25 26 27 23
0000	MR4/	Quadruple frame	20	10 11 12 13 15 17 18 23 24 25 26 27 28

	Ecru 10	White	Beige	Sunny	Pistachio	Azure	Walnut	Blue metallized	Copper metallized	Graphite metallized	Aluminum metallized	Platinum metallized	Graphite matt 28	
Ном	v to ord	ler: SYMBC	DL/ in p	lace of the do	otted line,					ing unit (pcs				
				MR5/	5-gar	ig frame				20	1	0 11 <mark>12 13</mark> 15 26 27 <mark>28</mark>	<b>17 18 23 24 25</b>	
				MR2P/ MR3P/ MR4P/	Triple	le vertical fr vertical fran ruple vertica	me			25 20 20	1	0 11 <mark>12 13</mark> 15 26 27 28	17 <mark>18</mark> 23 24 25	
				MR1B/	Single	e IP44 frame	e with seal			40		0 11 <mark>12 13</mark> 15 26 27 <u>28</u>	<b>17 18 23 24 25</b>	
	C	Ką	D	MR2B/	Doub	le IP44 fram	ne with seal			15	1	0 11 <mark>12 13</mark> 15 26 27 <u>28</u>	17 <mark>18</mark> 23 24 25	

#### **IP44 FRAME SEALS**

NU1	Single frame seal IP44 class only for sockets with MGZ1BP covers	15
NU2	Double frame seal IP44 class only for sockets with MGZ1BP covers	10

Simon Akord

Simon 54

Simon Basic

Simon Classic

Simon 15

Simon 27 Play

Ecru	White	Beige	Blue metallized	Copper metallized	Graphite metallized	Aluminum metallized	Platinum metallized	Graphite matt
10	11	12	23	24	25	26	27	28
How to or please inse	der: SYMB0 ert the num	DL/ in pla ber of the	ce of the de selected co	otted line, olour				Packaging unit (pcs)
Ó			3	Triple	frame seal 4 class only	for sockets v	with MGZ1B	10 9 covers
•			14	Quad	ruple frame 4 class only	seal for sockets v	with MGZ1B	10 P covers
00		NU.	5		f frame seal 4 class only		with MGZ1BF	10 P covers

#### **SURFACE MOUNTED BOXES**

PSC/	Assembled surface mounted wall box (40 mm), element "C"	10	11 12
PSH/	Assembled surface mounted wall box (40 mm), element "H"	10	11 12
MPN1/	Single surface mounted box, 31mm deep	20	11 <mark>12 23 24</mark> 25 26 27 28

	Ecru 10	White	Beige	Blue metallized	Copper metallized	Graphite metallized	Aluminum metallized 26	Platinum metallized	Graphite matt 28		Simon Classic
	How to or	der: SYMB	DL/ in pla	ce of the do	otted line,	23	20	21		ing unit (pcs)	
MPN2/						le surface m	ounted box,	31mm deep	,	10	11 <mark>12 23 24</mark> 25 26 27 <mark>28</mark>
			M	PN3/	Triple	surface mo	unted box, 3	1mm deep		6	11 <mark>12 23 24</mark> 25 26 27 28

### ACCESSORIES

	MP/	Frame blind	50
11	NU1W	Sealing insert for double IP44 switches	
T	00965591PEHA	Equipotential plug, sold separately	
~~~*	UP1	Illumination element for switches and push buttons	

Simon 54

Simon Basic

Simon Classic



#### How to order: SYMBOL/.. in place of the dotted line, please insert the number of the selected colour

Packaging unit (pcs)

WKSL	Bursts eliminator for energy saving bulbs and LEDs. Dedicated to equipment Kontakt-Simon
KGD1	Plug protection element for DATA socket

#### **COMPLETE IP20 SWITCHES AND BUTTONS**

	MW1/	Single pole switch, 10 AX, 250 V~, screwless terminals	10
	MW1B/	Splash-proof single pole switch, 10 AX, 250 V~, screwless terminals	10
	MW1L/	Single pole switch illuminated, 10 AX, 250 V~, screwless terminals	10
	MW1BL/	Splash-proof single pole switch illuminated, 10 AX, 250 V~, screwless terminals	10
	MW5/ MW5L/ MW5B/ MW6/2/ MW6/2L/ MW6+P1/	Two-circuit switch, 10 AX, 250 V~, screwless terminals Two-circuit switch illuminated, 10 AX, 250 V~, screw terminals Splash-proof two-circuit switch, 10 AX, 250 V~, screwless terminals Double two-way switch, 10 AX, 250 V~, screwless terminals Double two-way switch illuminated, 10 AX, 250 V~, screw terminals Two-way switch + push button, 10 AX, 250 V~, screwless terminals	10 10 10 10
2	MW6/	Two-way switch, 10 AX, 250 V~, screwless terminals	10
	MW6B/	Splash-proof two-way switch, 10 AX, 250 V~, screwless terminals	10



#### How to order: SYMBOL/.. in place of the dotted line, please insert the number of the selected colour

How to order: SYMBOL/ in	place of the dotte	ed line, please insert the number of the selected colour	Packaging unit (pcs)
- 2	MW6L/	Two-way switch illuminated, 10 AX, 250 V~, screwless terminals	10
	MW6BL/	Splash-proof two-way switch illuminated, 10 AX, 250 V~, screwless terminals	10
#	MW7/	Intermediate switch, 10 AX, 250 V~, screwless terminals	10
	MW7B/	Splash-proof intermediate switch, 10 AX, 250 V~, screwless terminals	10
#	MW7L/	Intermediate switch illuminated, 10 AX, 250 V~, screwless terminals	10
	MW7BL/	Splash-proof intermediate switch illuminated, 10 AX, 250 V~, screwless terminals	10
; <u>ö</u> :	M51/	Single "light" push button, 10 AX, 250 V~, screwless terminals	10
	M51B/	Splash-proof single "light" push button, 10 AX, 250 V~, screwless terminals	10
- \$:	MS1L/	Illuminated single "light" push button, 10 AX, 250 V~, screwless terminals	10
	MS1BL/	Splash-proof illuminated single "light" push button, 10 AX, 250 V~, screwless terminals	10
4	MD1/	Single "bell" push button, 10 AX, 250 V~, screwless terminals	10
	MD1B/	Splash-proof single "bell" push button, 10 AX, 250 V~, screwless terminals	10
- 4	MD1L/	Illuminated single "bell" push button, 10 AX, 250 V~, screwless terminals	10
	MD1BL/	Splash-proof illuminated single "bell" push button, 10 AX, 250 V~, screwless terminals	10

Simon Basic

Simon Classic

Simon 15

Simon 27 Play

Simon Akord

Simon Aquarius



How to order: SYMBOL/ in place of the dotted line,	, please insert the number of the selected colour
----------------------------------------------------	---------------------------------------------------

Packaging unit (pcs)

	MZ1/	Roller blind push button 10 AX, 250 V~, screwless terminals	10
	MZ1B/	Splash-proof roller blind push button 10 AX, 250 V~, screwless terminals	10
0	MW2/	Double pole switch, 10 AX, 250 V~, screwless terminals	10
,	MW2B/	Splash-proof double pole switch, 10 AX, 250 V~, screwless terminals	10
0	MW2L/	Double pole switch illuminated, 10 AX, 250 V~, screwless terminals.	10
•	MW2BL/	Splash-proof double pole switch illuminated, 10 AX, 250 V~, screwless terminals	10

#### **COMPLETE IP20 SOCKETS**

 MGZ1/	Socket outlet with earthing, with shutters, 16 A, 250 V~, screw terminals	10
MGZ1C/	Socket outlet with earthing, with shutters, 16 A, 250 V~, screwless terminals	10
MG1/	Socket outlet without earthing, with shutters, 16 A, 250 V~, screw terminals	10
MG1e/	Socket outlet without earthing, monoblock, 16 A, 250 V~, screw terminals	10
MG1C/	Socket outlet without earthing, with shutters, 16 A, 250 V~, screwless terminals	10
 MGD1/	DATA socket outlet with earthing and socket protection element, with shutters, 16 A, 250 V $\sim$ , screw terminals	



Packaging unit (pcs)

#### How to order: SYMBOL/.. in place of the dotted line, please insert the number of the selected colour

	MGZ2/	Double socket outlet with earthing, without shutters, $\Sigma 16$ A, 250 V~, screw terminals	10
	MG2/	Double socket outlet without earthing, without shutters, $\Sigma 16$ A, 250 V~, screw terminals	10
(° * * * *	MGZ2CZ/	Double socket outlet with earthing, Czech pin system, without shutters, $\Sigma 16$ A, 250 V~, screw terminals	10
	MGSz1/ MGSz1e/	Socket outlet with Schuko earthing, with shutters, 16 A, 250 V~, screw terminals Socket outlet with Schuko earthing, without shutters, 16 A, 250 V~, screw terminals	10 10
	MGSZ2N/ MGSZ2NZ/	Double socket outlet with Schuko earthing, $\Sigma 16$ A, 250 V~, screw terminals. Double socket outlet with Schuko earthing, with shutters, $\Sigma 16$ A, 250 V~, screw terminals	10 10

#### **COMPLETE IP44 SOCKETS**

MGZ1B/	Socket outlet with earthing, splash-proof, with shutters, 16 A, 250 V $\sim$ , screw terminals	10
-		

Simon 54



#### How to order: SYMBOL/.. in place of the dotted line, please insert the number of the selected colour

Packaging unit (pcs)

<b>6</b> 00	MGZ1B/A	Socket outlet with earthing, splash-proof, with shutters, with transparent flap, 16 A, 250 V $\sim$ , screw terminals	10
	MGD1B/	DATA socket outlet with earthing and socket protection element, splash-proof, with shutters, 16 A, 250 V~, screw terminals	10
	MGSz1B/	Socket outlet with Schuko earthing, splash-proof, with shutters, 16 A, 250 V $\sim$ , screw terminals	10
	MGSz1B/a	Socket outlet with Schuko earthing, splash-proof, with shutters, with transparent flap, 16 A, 250 V~, screw terminals	10

#### **COMPLETE AERIAL SOCKETS**

٢	MAK3/ New	Single, final aerial socket (module) Replacing MAK1/	10
R TV	MAK2/	R-TV final aerial socket, separated, attenuation TV: 1.5 dB; r: 2.5 dB	10
	MAxx/	R-TV pass-through aerial socket, attenuation xx=10, 14, 16, 18, 20, 23 dB	10



Packaging unit (pcs)

#### How to order: SYMBOL/.. in place of the dotted line, please insert the number of the selected colour

R O TV SAT	MAS/	RTV-SAT final aerial socket, attenuation RTV: 3.5 dB ; SAT: 1.8 dB	10
SAT ORTV	MZAR+SAT3.1-P2/	SAT-SAT-RTV double final aerial, final, input frequency: SAT 5–2400 MHz, RTV 5–862 MHz	10

#### **COMPLETE LOUDSPEAKER SOCKETS**

	MGL3/	Double loudspeaker socket (module), can be extended to quadruple. Input and output wire up to 2,5 mm <sup>2</sup> , assembly with screws and claws	10
• 🔞 🎯 •	MGL2/	Single loudspeaker socket, output wire up to 6 mm <sup>2</sup> , assembly only with screws	10

#### **COMPLETE IT / TELEPHONE SOCKETS**

	MTU/ MTO/	Universal single telephone socket RJ11, assembly with screws and claws Single telephone socket RJ11 with overcurrent protection, require a protective conductor, assembly with screws and claws	10 10
e 💽	MT1/	Single telephone socket RJ12, assembly with screws	10

Simon Aquarius



Packaging unit (pcs)

ə 👿 📓 ə	MT2/	Double telephone socket RJ12, assembly with screws	10
*	MTF1/	Double telephone socket RJ12, assembly with screws	10
ə 🗾 🗾 ə	MTF2/	Double telephone socket RJ11, assembly with screws	10
1	MFT1/	Single telephone socket RJ11, assembly with screws	10
ə <b>—</b> •	M51/ M61A/	Single computer socket RJ45 cat. 5, assembly with screws Single computer socket RJ45 cat. 6, AMP, assembly with screws	10 10
ə 📷 🖬 ə	M52/	Double computer socket RJ45 cat. 5, assembly with screws	10
•	M5K1/	Single computer socket RJ45 cat. 5e, Krone, assembly with screws	10

White Beige		SimonC	lassic
How to order: SYMBOL/ ir	n place of the dotte	ed line, please insert the number of the selected colour	Packaging unit (pcs)
ə 🗾 📓 ə	M5K2/	Double computer socket RJ45 cat. 5e, Krone, assembly with screws	10
ə <b>11</b> •	M5T/	Computer socket RJ45 cat. 5 + telephone socket RJ12, assembly with screws	10
•	MT1S/	Single angled telephone socket RJ12, with descriptive field, assembly with screws	10
	MT2S/	Double angled telephone socket RJ12, with descriptive field, assembly with screws	10
	M515/	Single angled computer socket RJ45 cat. 5e, with a descriptive field, assembly with screws	10
	M52S/	Double angled computer socket RJ45 cat. 5e, with descriptive field, assembly with screws	10
	M51ES/	Double angled computer socket RJ45 cat. 5e, Krone, with descriptive field, assembly with sc	rews 10



#### How to order: SYMBOL/.. in place of the dotted line, please insert the number of the selected colour

Packaging unit (pcs)

M52ES/	Double angled computer socket RJ45 cat. 5e, Krone, with descriptive field, assembly with screws	10
M5TS/	Angled computer socket RJ45, cat. 5e + angled telephone socket RJ12, with descriptive field, assembly with screws	10

#### **COMPLETE ELECTRONIC PRODUCTS**

MS9T/	Rotary-push dimmer, 20-500 W, 230V~ X D D X X X X X X X X X X X X X X X X X	10
M513T/	Remote control dimmer, 20-500 W, 230V~ X D D X X X X X X X X X X X X X X X X X	10
M5010/	Remote control dimmer with motion sensor, 60-500W, 230V~ X D D X X X X X X X X X X X X X X X X X	10
MWC10P/	Time switch with rely. Switching off delay from 30 seconds to 99 minutes regulated gradually every 1 minute (module) 8 (2) A, 230 V~ 3-wire installation required Methods Solution (Methods) maks. 2000 W maks. 450 VA	10



#### How to order: SYMBOL/.. in place of the dotted line, please insert the number of the selected colour

Packaging unit (pcs)

Simon 54

Simon Basic

Simon Classic

Simon 15

Simon 27 Play

Simon Akord

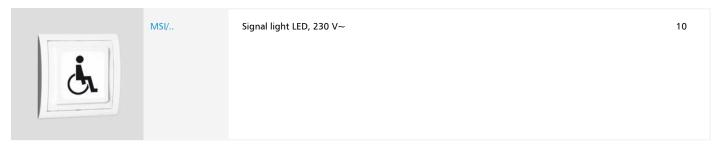
Simon Aquarius

How to order: SYMBOL/ in	place of the dotte	ed line, please insert the number of the selected colour Packa	aging unit (pcs
	MWC10T/	Time switch. Switching off delay from 15 seconds to 10 minutes regulated smoothly (module), 20-500 W $\swarrow$ $\swarrow$	10
	MCR10P/	Motion sensor switch with rely, 8 (2) A, 230 V~ I 3-wire installation required M LEK D D M Maks. 450 VA maks. 2000 W maks. 1000 W maks. 450 VA	8
	MCR10T/	Motion sensor switch with rely, 20-500 W, 230 V~ X D D A X X X A X A X X A X X A X X X X	10
	MDS1/ MDT1/	Bell, 230 V~ Bell, 8-12 V~	10 10
	MRT10W/	Temperature regulator with inner sensor, 16 (2) A, 230 V~, assembly with screws	10
	MRT10Z/	Temperature regulator with outer sensor, 16 (2) A, 230 V~, outer sensor (sounder) code NTC-03 included. Assembly with screws	not 10
Ø	NTC-03	Outer sensor for MRT10Z/ on 3 meter wire	15



#### How to order: SYMBOL/.. in place of the dotted line, please insert the number of the selected colour

Packaging unit (pcs)



#### Set of pictograms - included

